Ames MPF Stability of Ames Tester Strains

"It's not the destination, it's the journey" Ralph Waldo Emerson

Dimitrios Spiliotopoulos, PhD 2019

Testing for Stability of Ames Tester Strains Shipping Simulation Experiments

We strive to guarantee the best shipping conditions for our kits.

Our Quality Control procedures are performed in order to guarantee that our products are functional after a 10-day storage at room temperature.

We also provide indications on how to preempt possible problems with **strains with higher spontaneous reversion rate**, such as

- Salmonella TA100
- *E. coli* WP2 pKM101
- E. coli WP2 uvrA[pKM101].

We focus on three issues with strains having higher spontaneous reversion rates:

- inappropriate shipping conditions (e.g., a higher summer temperatures)
- extended storage of the vials at wrong temperatures (RT, 4°C, –20°C)
- more than one thawing-freezing cycle.



Shipping Simulation Experiments Experimental Setup

It is possible that our strains are stored at warm temperatures during the shipment (e.g., during shipments in the summer time).

We assessed if and how the performance of two potentially sensitive strains (Salmonella TA100 and E. coli uvrA[pKM101]) was impacted by such eventuality.

As per our usual Quality Control procedure, four vials were stored at room temperature for 10 days.

In this case, though, within the duration of this 10-day RT incubation, a vial was put at 35°C for 1 day, a vial was put at 35°C for 2 days, and a vial was put at 35°C for 3 days. In the meantime, a control vial was just kept at room temperature.

Shipping Simulation Experiments Storage at 35°C

Upon storage at 35°C, condensation water was observed in the vials.

The extent of the condensation seemed to roughly depend on the time spent at 35°C.





Condensation water occasionally formed a distinct layer on top of the semisolid agar. Spinning the vial, it'll go to the bottom.

After four more days at RT, the layer was still there. Vials were frozen. The liquid layer was there upon thawing.

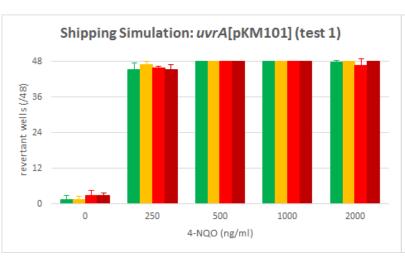


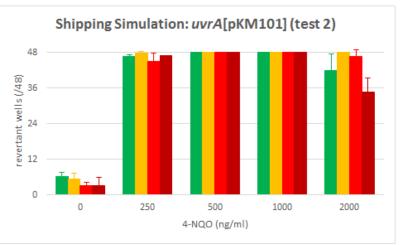


Shipping Simulation Experiments Strain Performance









control vial at 35°C for 1 day at 35°C for 2 days at 35°C for 3 days

Stability of the Ames Tester Strains





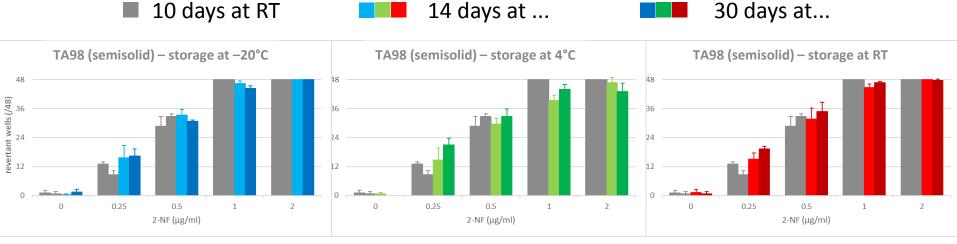


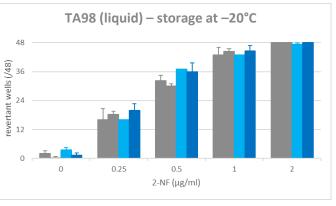
Shipping Simulation Experiments Strain Performance

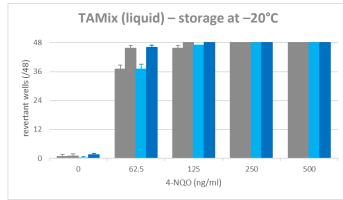
 Storage at high temperatures of the semi-solid vials seem to impact their performance to a limited extent only.

• The format is robust to different temperatures!

Extended Storage at Wrong Temperatures RT, 4°C, -20°C



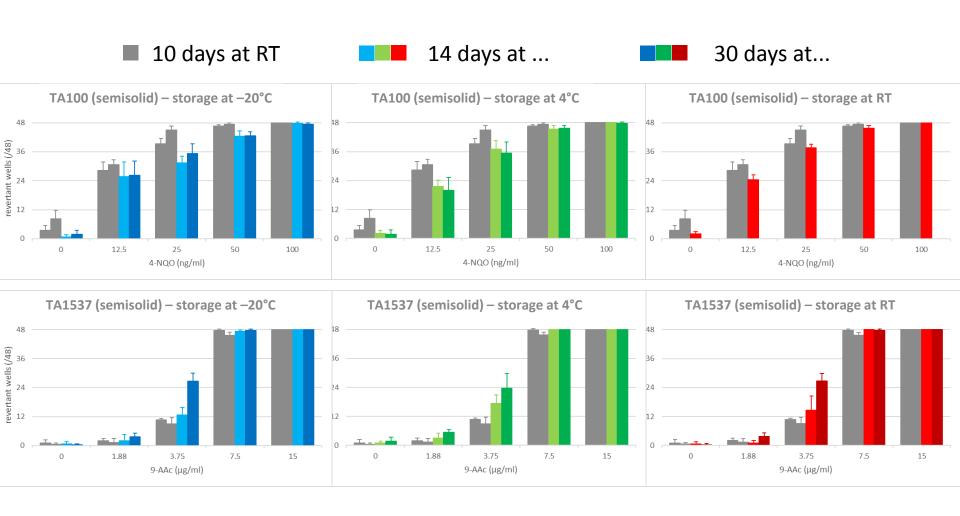








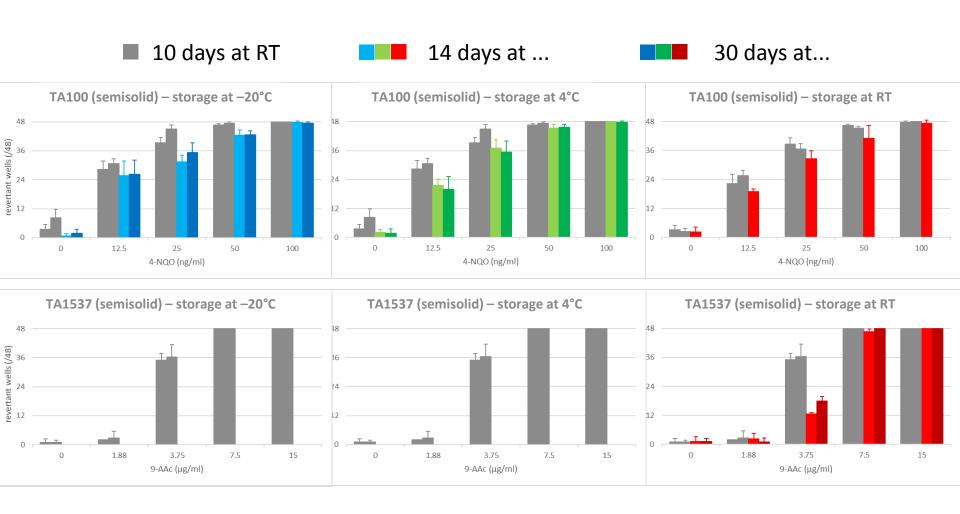
Extended Storage at Wrong Temperatures RT, 4°C, -20°C







Extended Storage at Wrong Temperatures RT, 4°C, -20°C





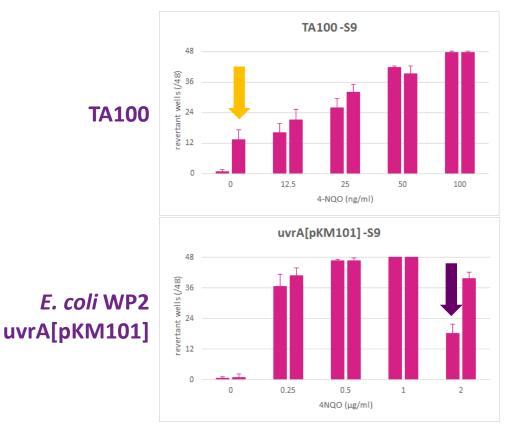


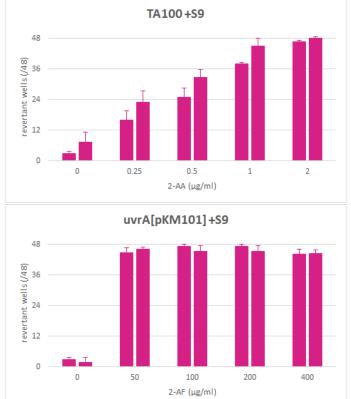
Multiple Freeze-Thaw Cycles

- What happens if the strain vials are frozen and thawed twice?
- We stored TA100 and E. coli WP2 uvrA[pKM101]
 - at RT for 10 days (usual QC)
 - back at -80°C for four days
 - back at RT for 3 days, and finally
 - froze them at –80°C.
- How can the Ames strain vials take such inappropriate storage?



Multiple Freeze-Thaw Cycles





Stability of the Ames Tester Strains



Conclusions

- Every batch of Ames tester strains manufactured at Xenometrix is quality controlled after 10 days stored at room temperature to simulate travel conditions.
- Salmonella and E. coli Ames tester strains are very stable in the Xenometrix formats also under non-optimal conditions.
- Storing the vials at the wrong temperatures for extended periods of time **might compromise their performance**.
- Semi-solid vials may be thawed and frozen once, but we would not recommend it: extensive tests were not run and tests were not standardized!

